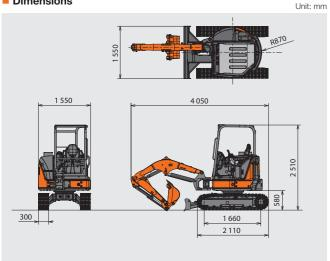
Specifications

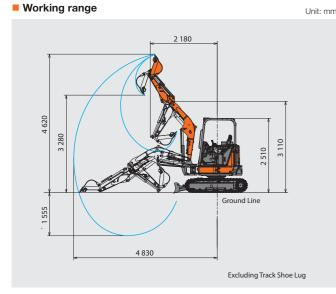
Model		ZX38U-5A	
Operating weight	kg	3 840	
Standard bucket capacity	m ³	0.11	
Standard bucket width with s cutter / without side cutter	side mm	750 / 700	
Standard shoe width	mm	300 mm Grouser shoe	
Performance			
Ground pressure	kPa (kgf/cm²)	34 (0.34)	
Swing speed	min ⁻¹ (rpm)	9.1 (9.1)	
Travel speed high/low	km/h	4.3 / 2.8	
Gradeability	% (degree)	58 (30)	
Maximum digging force	kN(kgf)	27.5 (2 800)	
Engine			
Model		EDM-3TNV88	
Туре		Water-cooled 3-cylinder direct injection	
Rated power	kW/min ⁻¹ (PS/rpm)	21.2 / 2 400 (29.0 / 2 400)	
Oil capacity			
Fuel tank (diesel)	L	40	

<Note> Units displayed are international units (SI). Conventional units are also shown in the brackets as reference values.

Dimensions



Excluding Track Shoe Lug



Before using a machine with a satellite communication system, please make sure that the satellite communication system complies with local regulations, safety standards and legal requirements. If not so, please make modifications accordingly.

Standard equipment

Hydraulic system	Safety device	Other equipment
Hydraulic pilot control lever Swing parking brake Travel parking brake Automatic transmission during high-speed travel Auto idle	Neutral engine start Pilot control shut-off lever Fan guard	Parallel arrangement of the radiator/ oil cooler Floor rubber mount Floor mat Drink holder

Equipment (): Standard specification (cannot be changed) (): Standard equipment (changeable) : Orderable option : Orderable option : No setting

	2			
			ZX38U-5A short reach specifications	
		4-poster	Cab	
		Canopy (ROPS / OPG	(ROPS / OPG	
ant		compliant)	compliant)	
		(2	
cket (width includes side cutter)			2	
	0.040 (0.052)			
	0.055 (0.072)			
	0.065 (0.085)			
Buckets	<u> </u>			
Dedicated Bucket				
	0.110 (0.140))	
300 mm rubber shoe				
300 mm grouser shoe				
300 mm pad shoe				
300 mm rubber pad				
Slip prevention guard (corresponds to *)				
unterweight				
		(2	
			9	
H800 key				
NS key)	
Immobilizer key				
Numeric keypad lock system (corresponds to * key)				
			-	
ver			2	
ISO operating lever system		()	
Hitachi operating lever system				
Selector valve multi-lever (4-way)				
ivel				
)	
			-	
			-	
		-	0	
External air inlet A/C		-	ĕ	
Suspension seat				
Seat belt		()	
Wind-up seat belt				
her				
Engine oil pan under cover				
Attachment pedal				
Power supply (12 V)				
Double air element				
Dust-proof net (radiator cover net)				
Running warning equipment				
Running warning equipment Automatic idling stop				
Running warning equipment Automatic idling stop Accumulator				
Running warning equipment Automatic idling stop Accumulator Hose protector				
Running warning equipment Automatic idling stop Accumulator Hose protector Tilt device				
Running warning equipment Automatic idling stop Accumulator Hose protector				
	Buckets Dedicated Bucket 0e 400 mm triangular shoe 300 mm rubber shoe 300 mm rubber shoe 300 mm rubber pad Slip prevention guard (corresponds to *) unterweight Additional counterweight de Short blade ner H800 key NS key Immobilizer key Numeric keypad lock system (corresponds to * key) Numeric keypad lock system with cellular communication (corresponds to * key) Ref to blox Track under cover ør ISO operating lever system Selector valve multi-lever (4-way) vel Travel speed selector switch (blade lever) Travel speed pedal ver seat equipment Armrest Seat heater Canopy heater External air inlet heater External air inlet A/C Suspension seat Seat belt Wind-up seat belt Wind-up seat belt	Short reach front Attachment basic piping cket (width includes side cutter) 0.040 (0.052) 0.055 (0.072) 0.066 (0.085) 0.080 (0.110) 0.090 (0.120) 0.100 (0.130) 0.110 (0.140)	specification: 	

ZAXIS-5A series

Short Reach Front

SHORT REACH FRONT zaXis**38U**



Model	ZX38U-5A
Engine rated output	21.2 kW (29.0 PS)
Operating weight	3 840 kg
Bucket capacity	New JIS 0.11 m ³

Hitachi Construction Machinery Asia and Pacific Pte. Ltd. www.hitachi-c-m.com/asia/

	1100	AP-P
A-CI	1100	АГ-Г

These specifications are subject to change without notice.

Illustrations and photos show the standard models, and may or may not include optional equipment,

accessories, and all standard equipment with some differences in color and features.

Before use, read and understand the Operator's Manual for proper operation.



Reliable solutions



Reinforced A link with hook

Attachment pedal

Hose protector







Additional counterweight





Engine oil pan under cover

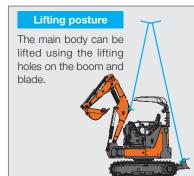
300 mm rubber shoe

case of a roll-in front.

Basic demolition

30% increased lifting capacity compared to standard machines.







<Note> Do not hit the breaker chisel to the boom cylinder, in the